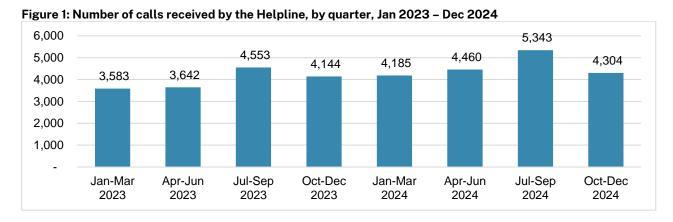


Ageing and Disability Commission (ADC) data October - December 2024

1. Number of calls, enquiries, and reports

1.1 Number of calls to the Ageing and Disability Abuse Helpline

Between 1 October and 31 December 2024, the Helpline received **4,304 calls**. This was a 3.9% increase on the number of calls received in the same quarter last year (4,144).

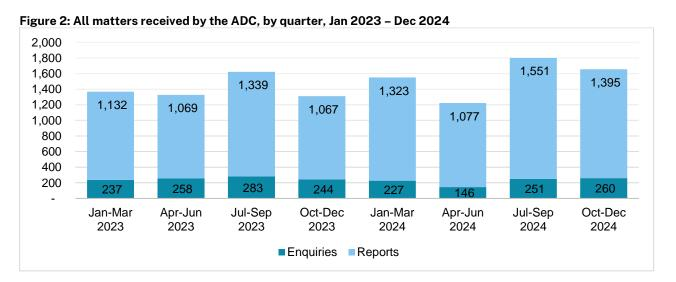


1.2 Number of reports and enquiries

Between 1 October and 31 December 2024, the ADC received 1,655 matters, comprising:

- 1,395 reports (84.3%) under section 13 of the Ageing and Disability Commissioner Act 2019
- **260 enquiries** (15.7%) involving 127 general enquiries, and 133 abuse-related enquiries.

The number of **reports** received in this quarter was 30.7% higher than the same period last year (1,067).



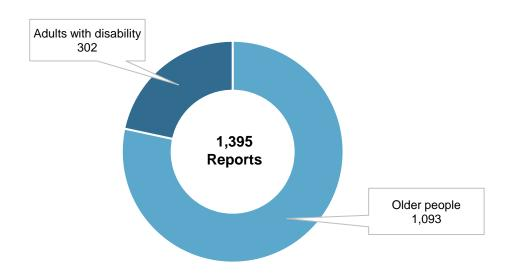
2. Person status and demographics¹

2.1 Person status

Of the 1,395 reports received by the ADC in October - December 2024:

- 1,093 reports (78.4%) involved older people², including 440 reports about older people with disability.
- 302 reports (21.6%) involved adults with disability³ who were not older people.

Figure 3: All reports received by the ADC, by cohort, Oct - Dec 2024



2.2 First Nations background

In 5.1% of reports to the ADC in October – December 2024, the adult with disability or older person was identified as Aboriginal and/or Torres Strait Islander. This was higher than the previous quarter (3.9%) and 2023-24 (3.7%).

Table 1: First Nations status of person the subject of a report to the ADC, by person status, Oct - Dec 2024

Table I. First Nations	Older people (n=1,093)	% of reports about older people	Adults with disability (n=302)	% of reports about adults with disability	All reports (n=1,395)	% of all reports
Person identified as Aboriginal and/or Torres Strait Islander	52	4.8%	19	6.3%	71	5.1%

¹ As the data on reports includes active and open cases, some of the data is subject to change. Data is current as of 9 January 2025.

² Adults aged 65 years and older, and Aboriginal and/or Torres Strait Islander adults aged 50 years and older.

³ Adults aged 18 years and older with a disability as defined in the *Disability Inclusion Act* 2014.

2.3 Culturally and linguistically diverse background

In 6.6% of reports to the ADC in October – December 2024, the adult with disability or older person was identified as having a culturally and linguistically diverse (CALD) background. This was slightly higher than the previous quarter (6.4%) but lower than 2023-24 (7.9%).

Table 2: CALD status of person the subject of a report to the ADC, by person status, Oct - Dec 2024

	Older people (n=1,093)	% of reports about older people	Adults with disability (n=302)	% of reports about adults with disability	All reports (n=1,395)	% of all reports
Person identified as having a CALD background	81	7.4%	11	3.6%	92	6.6%

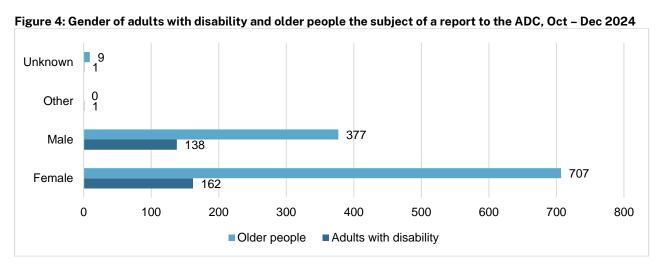
Table 3: Top 10 primary languages other than English spoken at home by people the subject of a report to the

ADC, by person status, Oct - Dec 2024

Rank	Older people (n=1,093)	Rank	Adults with disability (n=302)
1	Italian	1	Arabic
2	Arabic	2	Mandarin
3	Greek	3	Persian
4	Spanish	4	Samoan
5	Turkish	5	Sinhalese
6	Polish	6	Tamil
7	Macedonian	7	Filipino (Tagalog)
8	Croatian	8	Cantonese
9	Mandarin	9	-
10	Vietnamese	10	-

2.4 Gender

Consistent with reports since the start of the ADC, most (64.7%) of the 1.093 reports to the ADC about older people in October - December 2024 concerned females. In relation to adults with disability, just over half (53.6%) of the 302 reports were about females.



2.5 Age

The largest proportion of the 1,093 reports about older people in October – December 2024 related to people aged 80-84 years (17%).

For adults with disability, the largest proportion of the 302 reports related to people aged 60-64 years (14.9%), followed by 18-24 years (13.6%).

Figure 5: Age of older people the subject of a report to the ADC, Oct - Dec 2024

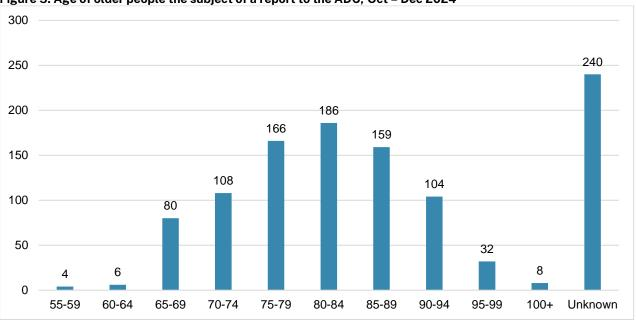
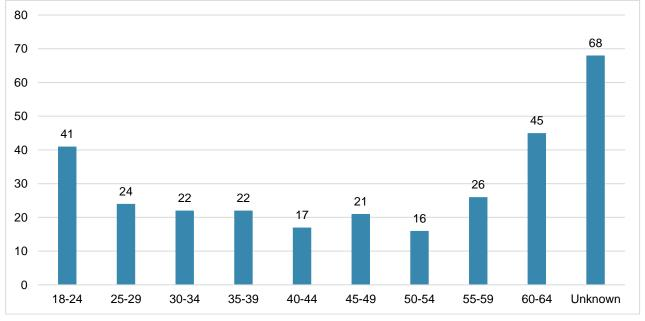
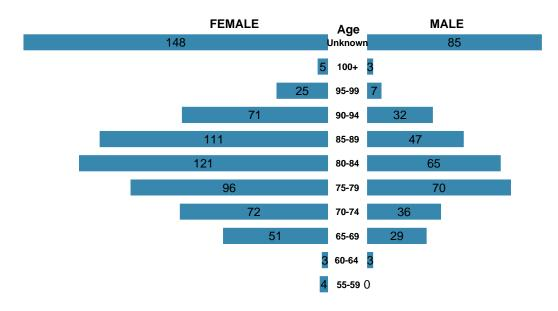


Figure 6: Age of adults with disability the subject of a report to the ADC, Oct - Dec 2024



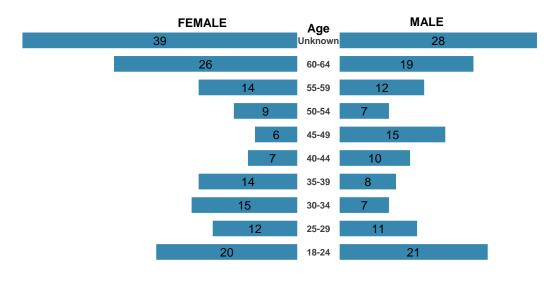
For older people, a higher number of reports were made about females compared to males across all age groups except for 60-64 years.

Figure 7: Age and gender of older people the subject of a report to the ADC, Oct – $Dec 2024^4$



For adults with disability, a higher number of reports were made about females compared to males across most age groups except for 45-49, 40-44, and 18-24 years.

Figure 8: Age and gender of adults with disability the subject of a report to the ADC, Oct - Dec 20244



2.6 Location of person

Of the 1,042 reports to the ADC in October – December 2024 in which the location of the person was known, regional NSW accounted for more than half of the reports (584; 56%). This was the case in relation to reports about both older people (56.1%) and adults with disability (55.8%).

⁴ Excluded numbers of unknown and/or other gender.

The largest proportion of reports were about adults living in the Hunter region (13.2%), followed by South West Sydney (11.6%) and South East Sydney regions (9.8%).

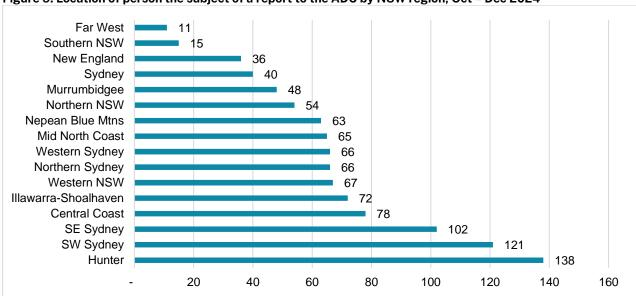


Figure 9: Location of person the subject of a report to the ADC by NSW region, Oct - Dec 2024

In relation to older people, the highest number of reports related to people living in the Hunter (12.4%) and South West Sydney (11.6%) regions. For adults with disability, the highest number of reports also related to people living in the Hunter (16.3%) and South West Sydney (11.6%) regions.

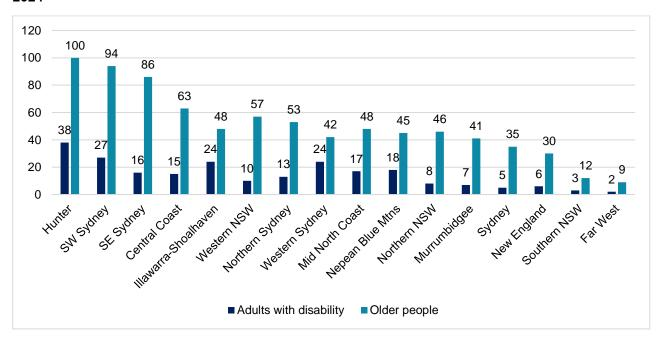


Figure 10: Location of person the subject of a report to the ADC by person status and NSW region, Oct – Dec 2024

At a Local Government Area (LGA) level, the adults who were the subject of a report to the ADC in October – December 2024 most commonly lived in the Central Coast, Blacktown, and Bayside LGAs.

Table 4: Main LGAs of people who were the subject of a report to the ADC, Oct - Dec 2024

Local Government Area	Number of cases	Local Government Area	Number of cases
Central Coast	51	Liverpool	21
Blacktown	47	Parramatta	20
Bayside	43	Cumberland	19
Canterbury-Bankstown	37	Port Macquarie-Hastings	19
Lake Macquarie	37	Sutherland Shire	18
Campbelltown	34	Dubbo Regional	17
Wollongong	28	Fairfield	17
Mid-Coast	27	Kiama	16
Newcastle	26	Coffs Harbour	15
Cessnock	25	Shoalhaven	15

3. Reporters

3.1 Relationship of reporter to the adult

Older people

Paid workers (26.9%) and adult children (24.2%) were the main source of reports to the ADC about older people in October - December 2024. Reports by older people ('Person Experiencing Abuse') accounted for 10.7% of the 1,093 reports about older people in this quarter.

Compared with 2023-24, a higher proportion of reports were made by other relatives (8.4%), grandchildren (4.4%) and advocates (2.8%).

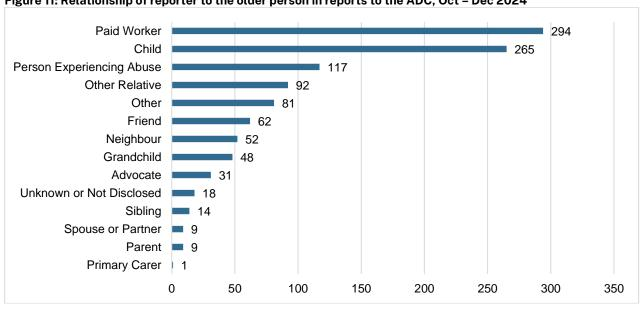


Figure 11: Relationship of reporter to the older person in reports to the ADC, Oct - Dec 2024

Adults with disability

Paid workers were the main source of reports to the ADC about adults with disability in this quarter, accounting for 56.3% of the 302 reports. Adults with disability ('Person Experiencing Abuse') were the reporters in 8.9% of reports received about adults with disability.

Compared with 2023-24, a higher proportion of reports were made by advocates (4.3%), other relatives (4%), and friends (3.6%).

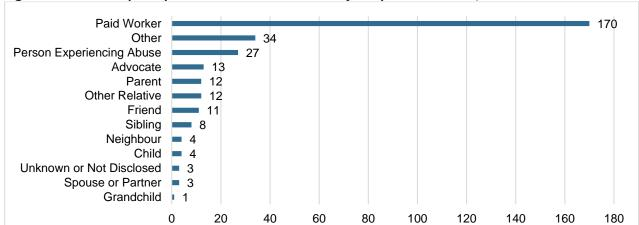


Figure 12: Relationship of reporter to the adult with disability in reports to the ADC, Oct - Dec 2024

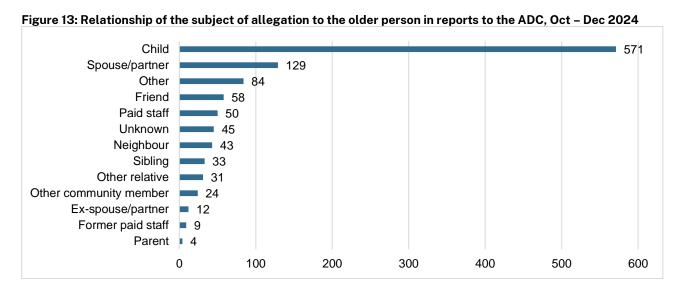
4. Subjects of allegation

4.1 Relationship of the subject of allegation to the adult

Older people

The subjects of allegation in over half (52.2%) of the 1,093 reports to the ADC about older people in October – December 2024 were the person's adult children. In total, relatives⁵ were the subjects of allegation in 58.5% of the reports about older people in this quarter.

In 12.9% of reports about older people, the adult's current or former spouse/partner was the subject of allegations.



⁵ For the purposes of our analysis, 'relatives' does not include the adult's spouse/partner or ex-spouse/partner.

Adults with disability

In one-third (32.1%) of the 302 reports to the ADC about adults with disability in October – December 2024, the allegations related to the adult's parent(s). In total, relatives⁶ were the subjects of allegation in 53.6% of the reports about adults with disability in this quarter.

In 9.9% of reports about adults with disability, the adult's current or former spouse/partner was the subject of the allegations.

Parent 97 Paid staff 29 Other 29 Spouse/partner 29 Sibling 28 Child Unknown 18 Other relative Friend Other community member Neighbour Ex-spouse/partner Former paid staff = 2 Ex foster carer 1 0 20 40 60 80 100 120

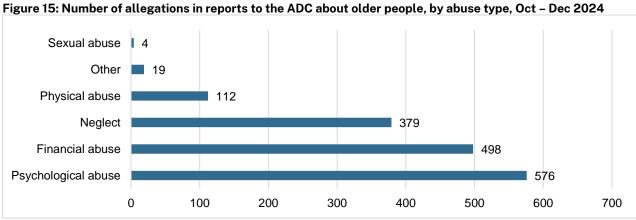
Figure 14: Relationship of the subject of allegation to the adult with disability in reports to the ADC, Oct - Dec 2024

5. Type of alleged abuse

Most reports to the ADC involve more than one type of abuse.

Older people

The most reported alleged abuse in relation to older people in October - December 2024 was psychological abuse (36.3%), financial abuse (31.4%), and neglect (23.9%).



⁶ For the purposes of our analysis, 'relatives' does not include the adult's spouse/partner or ex-spouse/partner.

Table 5: Type of alleged abuse of the older person in reports to the ADC, Oct - Dec 20247

Type of alleged abuse	Number of allegations	% of all allegations
Psychological abuse		
(Mainly verbal abuse; making excessive or degrading demands; preventing/restricting access to supports/services)	576	36.3%
Financial abuse		
(Mainly financial exploitation; misuse of Power of Attorney or Enduring POA; and theft)	498	31.4%
Neglect		
(Mainly failure to meet support needs; and medical care)	379	23.9%
Physical abuse		
(Mainly perceived threat of harm; and hitting/kicking/punching)	112	7.1%
Other	19	1.2%
Sexual abuse		
(Mainly sexual offences)	4	0.3%
Total	1,588	100%

Table 6: Leading reported allegations in relation to older people, Oct - Dec 2024

	Reported allegation	Number of cases
1	Financial exploitation	247
2	Psychological abuse - Verbal abuse	182
3	Neglect - Failure to meet support needs	178
4	Psychological abuse - Making excessive or degrading demands	153
5	Psychological abuse - Preventing/restricting access to supports/services	84
6	Financial abuse - Misuse of Power of Attorney or Enduring POA	83
7	Financial abuse - Theft (taking person's money)	82
8	Psychological abuse - Preventing/restricting access to family/others	71
9	Neglect - Medical care	59
10	Psychological abuse - Other psychological abuse	47

Adults with disability

The most reported alleged abuse in relation to adults with disability in October – December 2024 was psychological abuse (39.7%), neglect (22.1%), and financial abuse (21.1%).

⁷ The data captures all matters in which that type of abuse has been reported; in the majority of matters, more than one type of abuse is reported.

Figure 16: Number of allegations in reports to the ADC about adults with disability, by abuse type, Oct - Dec 2024

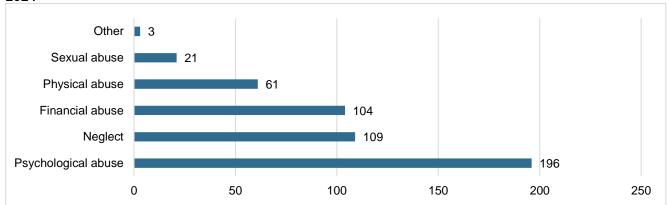


Table 7: Type of alleged abuse of the adult with disability in reports to the ADC, Oct – Dec 2024⁸

Type of alleged abuse	Number of allegations	% of all allegations
Psychological abuse		
(Mainly making excessive or degrading demands; verbal abuse; and preventing or restricting access to supports/ services)	196	39.7%
Neglect		
(Mainly failure to meet support needs; and medical care)	109	22.1%
Financial abuse		
(Mainly financial exploitation; theft; and preventing access to or withholding Person's money)	104	21.1%
Physical abuse		
(Mainly hitting/kicking/punching; and threat of harm)	61	12.3%
Sexual abuse		
(Mainly sexual touching)	21	4.3%
Other	3	0.6%
Total	494	100%

Table 8: Leading reported allegations in relation to adults with disability, Oct - Dec 2024

	Reported allegation	Number of cases
1	Psychological abuse - Making excessive or degrading demands	70
2	Financial exploitation	47
3	Neglect - Failure to meet support needs	44
4	Psychological abuse - Verbal abuse	43

⁸ The data captures all matters in which that type of abuse has been reported; in the majority of matters, more than one type of abuse is reported.

5	Psychological abuse - Preventing/restricting access to supports/services	34
6	Financial abuse - Theft (taking person's money)	20
6	Neglect - Medical care	20
8	Physical abuse - Hitting/kicking/punching	19
8	Psychological abuse - Other psychological abuse	19
10	Psychological abuse - Preventing/restricting access to community	18

6. Actions/outcomes

6.1 Primary action by ADC (closed reports)

The ADC closed 1,334 reports in October – December 2024. Most of the reports (992; 74.4%) were handled at an early point by providing assistance and support to the caller, referring matters to other appropriate parties, and providing early case coordination.

In 304 reports closed in this period (22.8%), the primary action taken by the ADC involved further work on the report, including making preliminary inquiries; working with the adult and other parties to address risks and improve outcomes; and/or investigating.

6.2 Person outcomes

In relation to the 1,334 reports closed in October – December 2024, the key outcomes for older people and adults with disability included that their views and preferences were ascertained and respected, and they were assisted to access and receive increased aged care, advocacy, legal and other supports.

Table 9: Leading outcomes for the person the subject of a report to the ADC, reports closed Oct-Dec 2024

Person outcomes	Number of cases ⁹
Will and preference of Person ascertained	168
Will and preference of Person respected/upheld	168
Referral/help to access other supports	85
Referral/help to access legal support	26
Referral/help to access aged care supports	24
Other supports/services provided/increased	23
Referral/help to access advocacy supports	16
Review/assessment of health/medical needs	16
Aged care support provided/increased	16
Review/assessment of aged care supports	15

⁹ There can be multiple outcomes for an individual.

6.3 Subject of allegation outcomes

For the 1,334 reports closed during this quarter, the key outcomes in relation to the subject of allegation included that actions were taken to provide them with education/advice and/or more support; prevent or manage their access to the adult; and/or remove their authority as the guardian and/or financial manager.

Table 10: Leading outcomes in relation to the subject of allegation in a report to the ADC, reports closed Oct – Dec 2024

Subject of allegation outcomes	Number of cases ¹⁰
Education or advice provided	74
Linked to/received more support	57
Removed from premises	5
Reduced/supervised access	5
Removed as financial manager	4
Removed as guardian	3
Other removal/change to benefit	2
Benefit removed	2
Removed as NDIS nominee	2
Prevented from access	2

¹⁰ There can be multiple outcomes for an individual.