Far West NSW

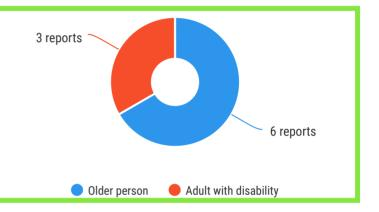
Central Darling, Wentworth & Broken Hill



The Ageing & Disability Commission (ADC) received 9 reports related to allegations or concerns of abuse, neglect or exploitation of an older person or adult with disability in **Far West NSW** in 2020*.

66%

of reports received in this region related to an older person.*



Of reports related to adults with disability*

67%

were male

ity*

Of reports related to

older people*

were male



100% of reports about adults with disability were made by a paid worker^



of reports about older people came from the **adult child** of the older person

from the **addit clind** of the older person

16% of reports came from a paid worker

33% from a friend of the adult



report came from an adult who identified as Aboriginal or Torres
Strait Islander~

0

reports involved adults who spoke a language other than English at home



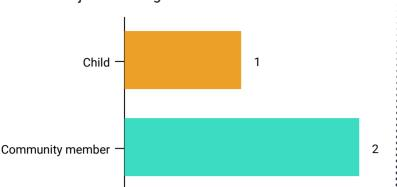
^{*} Information taken from the Ageing & Disability Commission data collected between 1 January - 31 December 2020 where the location of the adult identified in the report was known.



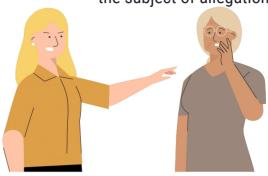
[^]A paid worker is defined as a formal paid support, for example an NDIS support worker or CHSP support worker.

 $[\]sim$ Adults who identify as Aboriginal or Torres Straight Islander and who are 50 years of age and over.

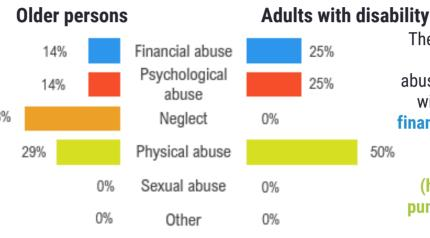
Reports relating to abuse of an adult with disability most **commonly involved a paid support worker*** as the subject of allegation.



of reports relating to older people involved family members, mainly the partner and adult children, as the subject of allegation*.



The most commonly reported types of abuse towards older people were verbal abuse, failure to meet support needs and financial exploitation`



The most commonly reported types of abuse towards adults with disability were financial exploitation, verbal abuse and physical abuse (hitting, kicking or punching the adult)

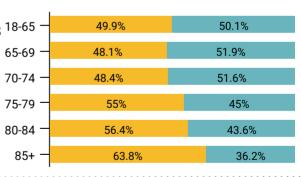
What else do we know about the Far West of NSW?

22% of the population are over the age of 65₁



The age splits across ¹⁸⁻⁶⁵ men and women are 65-69 relatively even, with more women than men aged 85+

Female Male



64% of all households are

family households 33% are single person households and 2% are group households²



4.5% of households speak a language other than English2



