## **Georges River**

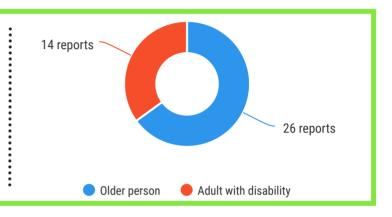




The Ageing & Disability Commission (ADC) received 40 reports related to allegations or concerns of abuse, neglect or exploitation of an older person or adult with disability from the **Georges River** in 2020\*.

65%

of reports received in this LGA related to an older person.\*



Of reports relating to adults with disability\*

42%

were female

Of reports relating to older people\*

**76%** 

were female

Strait Islander~

33%

of reports about adults with disability were made by a paid worker^



of reports came from the adult

child of the older person

of reports about older people came from a paid worker

from the **grandchild** of the older person



reports came from adults who identified as Aboriginal or Torres

8

reports involved an adult who spoke a language other than English at home with **Arabic** and **Italian\*** the most common languages reported



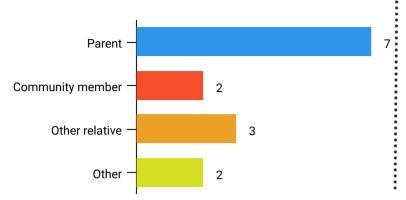
<sup>\*</sup> Information taken from the Ageing & Disability Commission data collected between 1 January - 31 December 2020 where the location of the adult identified in the report was known.



<sup>^</sup>A paid worker is defined as a formal paid support, for example an NDIS support worker or CHSP support worker.

<sup>~</sup> Adults who identify as Aboriginal or Torres Straight Islander and who are 50 years of age and over.

Reports about adults with disability **most commonly involved parents\*** as the subject of allegation.



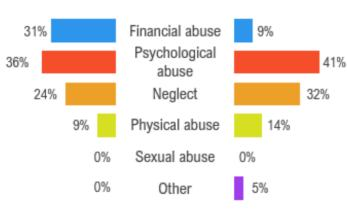
of reports about older people involved family members, mainly adult children followed by spouse/partners,\* as the subject of allegation.



The most commonly reported types of abuse towards older people were financial exploitation, restricting access to family/others and failure to meet

support needs.





## **Adults with disability**

The most commonly reported types of abuse towards adults with disability were verbal abuse, other psychological abuse and failure to meet support needs.`

## What else do we know about the Georges River community?

14% of the population are over the age of 65<sub>1</sub>



There are more women than men over the age of 851

Female Male



**76%** of all households are

family households 19% are single person households and 4% are group households<sup>2</sup>



14%

of households speak a language other than English<sub>2</sub>



The most common language spoken at home is **Mandarin**<sub>2</sub>

