Illawarra Shoalhaven

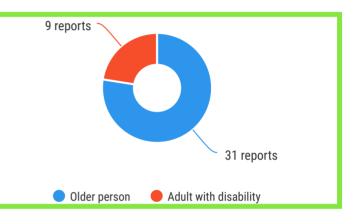
Kiama & Shellharbour



The Ageing & Disability Commission (ADC) received 40 reports related to allegations or concerns of abuse, neglect or exploitation of an older person or adult with disability in Kiama and Shellharbour in 2020*.

77%

of reports received in this region related to an older person.*



Of reports related to adults with disability*

were female

66%

Of reports related to older people*

were female

of reports about audits with allowed were made by a paid worker followed of reports about adults with disability by the person experiencing abuse



of reports about older people came from a 25%

paid worker[^]

of reports came from the adult 38%

child of the older person

from the adult experiencing 9% abuse themselves



report came from an adult who identified as Aboriginal or Torres Strait Islander~

reports involved adults who spoke a language other than English at home



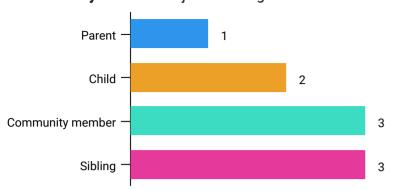
^{*} Information taken from the Ageing & Disability Commission data collected between 1 January - 31 December 2020 where the location of the adult identified in the report was known.



[^]A paid worker is defined as a formal paid support, for example an NDIS support worker or CHSP support worker.

 $[\]sim$ Adults who identify as Aboriginal or Torres Straight Islander and who are 50 years of age and over.

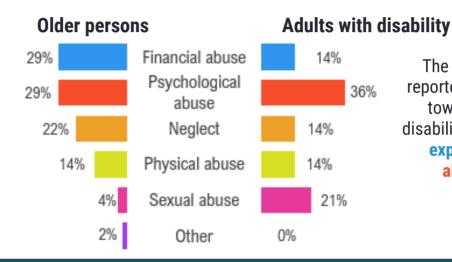
Reports about adults with disability most **commonly** involved the adults sibling and a member of their **community*** as the subject of allegation.



of reports about older people involved family members, mainly adult children*, as the subject of



The most commonly reported types of abuse towards older people were verbal abuse and preventing access to family and friends, failure to meet support needs and financial exploitation`



The most commonly reported type of abuse towards adults with disability were financial exploitation, verbal abuse and sexual assault`

What else do we know about the Illawarra Shoalhaven?

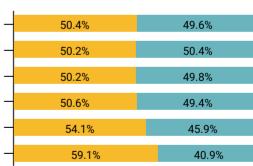
25% of the population are over the age of 65₁



The age splits across ¹⁸⁻⁶⁵ men and women are clatively even, with slightly more women than men aged 80+

Female

70-74 — 70-74 — 75-79 — 80-84 —



68% of all households are

family households 28% are single person households and 2% are group households²



6.6%

of households speak a language other than English2



