Inner West

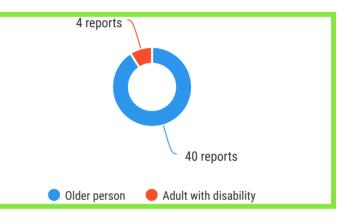




The Ageing & Disability Commission (ADC) received 44 reports related to allegations or concerns of abuse, neglect or exploitation of an older person or adult with disability from the **Inner West** in 2020*.

90%

of reports received in this LGA related to an older person.*



Of reports relating to adults with disability*

were male

75%

Of reports relating to older people*
75%

were female



50%

of reports about adults with disability were made by another family member^, mainly the adult child



of reports about **older people** came from a

o paid worker

of reports came from the adult

child of the older person

from the adult experiencing abuse themselves



reports came from an adult who identified as Aboriginal or Torres
Strait Islander~

6

reports involved an adult who spoke a language other than English at home, with **Greek** the most commonly reported language



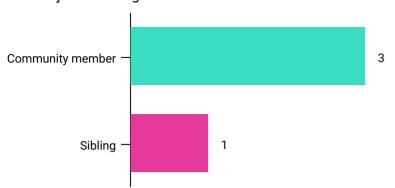
^{*} Information taken from the Ageing & Disability Commission data collected between 1 January - 31 December 2020 where the location of the adult identified in the report was known.



[^]A paid worker is defined as a formal paid support, for example an NDIS support worker or CHSP support worker.

[~] Adults who identify as Aboriginal or Torres Straight Islander and who are 50 years of age and over.

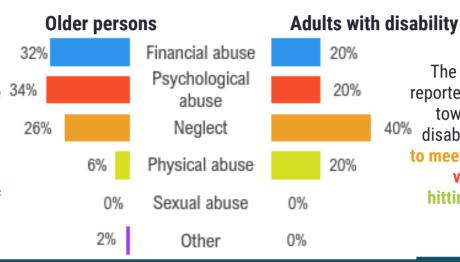
Reports about adults with disability most **commonly involved a community support worker*** as the subject of allegation.



of reports about older people involved family members, mainly adult children*, followed by a member of their community as the subject of allegation.



The most commonly reported types of abuse 34% towards older people were verbal abuse, failure to meet medical needs and misuse of power of attorney.



The most commonly reported types of abuse towards adults with disability were failure to meet support needs, verbal abuse and hitting or punching.

What else do we know about the Inner West community?

11% of the population are over the age of 65₁



There are more women than men over the age of 851

Female Male



63% of all households are

family households 27.5% are single person households and 9% are group households?



36% of households speak a language other than English₂



The most common language spoken at home is **Mandarin**?

