Murrumbidgee

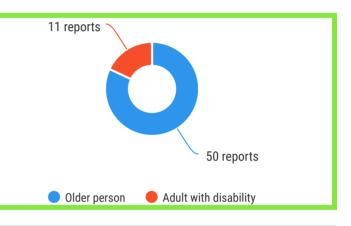
Albury, Berrigan, Bland, Carrathool, Coolamon, Cootamundra-Gundagai region, Greater Hume Shire, Griffith, Hay, Junee, Leeton, Lockhart, Narrandera, Temora & Federation.



The Ageing & Disability Commission (ADC) received 61 reports related to allegations or concerns of abuse, neglect or exploitation of an older person or adult with disability across the **Murrumbidgee region** (excluding Wagga Wagga) in 2020*.

81%

of reports received in this region related to an older person.*



Of reports related to adults with disability*

were female

81%

Of reports related to older people*

were female

of reports about warwere made by a paid worker^ of reports about adults with disability



of reports about older people came from a 42%

paid worker[^]

of reports came from the adult 30%

child of the older person

from the adult experiencing 6% abuse themselves



report came from an adult who identified as Aboriginal or Torres Strait Islander~

reports involved adults who spoke a language other than English at home, with German the most commonly reported language



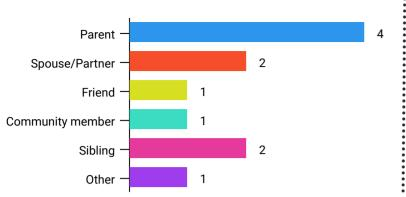


[^]A paid worker is defined as a formal paid support, for example an NDIS support worker or CHSP support worker.



 $[\]sim$ Adults who identify as Aboriginal or Torres Straight Islander and who are 50 years of age and over.

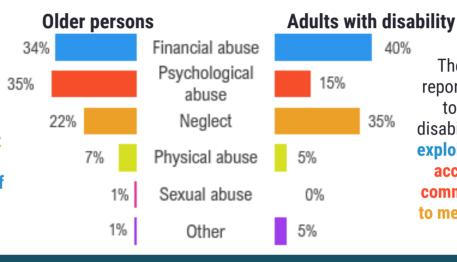
Reports about adults with disability most **commonly involved the parent*** as the subject of allegation.



of reports about older people involved family members, mainly adult children, as the subject of allegation*.



The most commonly reported type of abuse towards older people were verbal abuse, failure to meet support needs and misuse of power of attorney or enduring power of attorney`



The most commonly reported type of abuse towards adults with disability were financial exploitation, restricting access to family and community and failure to meet support needs`

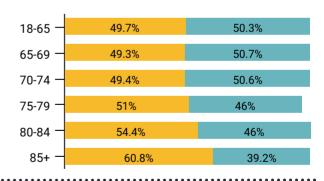
What else do we know about the Murrumbidgee region?

20% of the population are over the age of 65₁



There are more women than men over the age of 85, but younger age groups are evenly spread

Female Mal



66% of all households are

family households 30% are single person households and 3% are group households₂



6.4% of households speak a language other than English₂



