Northern NSW

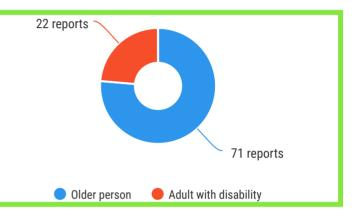
Ballina, Byron, Clarence Valley, Kyogle, Lismore, Richmond Valley



The Ageing & Disability Commission (ADC) received 93 reports related to allegations or concerns of abuse, neglect or exploitation of an older person or adult with disability in Northern NSW (excluding Tweed) in 2020*.

76%

of reports received in this region related to an older person.*



Of reports related to adults with disability*

77% were female

Of reports related to older people*

were female

of reports about adults with disability were made by a paid worker^



of reports about older people came from a 26%

paid worker[^]

of reports came from the adult 16%

child of the older person

19% of reports came from the person experiencing abuse themselves



reports came from adults who identified as Aboriginal or Torres Strait Islander~

report involved an adult who spoke a language other than English at home



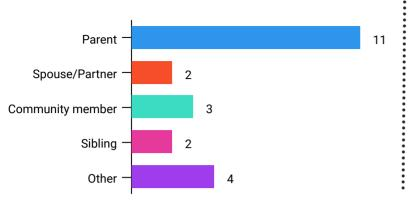
^{*} Information taken from the Ageing & Disability Commission data collected between 1 January - 31 December 2020 where the location of the adult identified in the report was known.



[^]A paid worker is defined as a formal paid support, for example an NDIS support worker or CHSP support worker.

 $[\]sim$ Adults who identify as Aboriginal or Torres Straight Islander and who are 50 years of age and over.

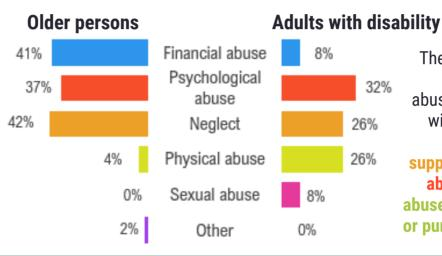
Reports about adults with disability most commonly **involved the parent*** as the subject of allegation.



of reports about older people of reports about older people involved family members, mainly adult children, as the subject of allegation*.



The most commonly reported types of abuse towards older people were **verbal abuse**. failure to meet support needs and financial exploitation`



The most commonly reported types of abuse towards adults with disability were failure to meet support needs, verbal abuse and physical abuse (hitting, kicking or punching the adult)

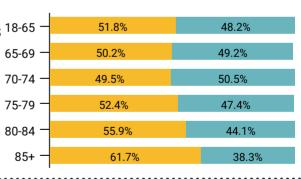
What else do we know about Northern NSW?

23% of the population are over the age of 65₁



The age splits across men and women are 65-69 relatively even, with more women than men aged 85+





66% of all households are

family households 28% are single person households and 5% are group households?



6.9% of households speak a language other than English₂





[`]The ADC classifies abuse into 5 broad categories, with a list of signs to indicate the type of alleged abuse reported.

^{1 2016} Population data by LGA

^{2 2016} Census QuickStats, where group household refers to unrelated flatmate or co-tenancy arrangements