Randwick

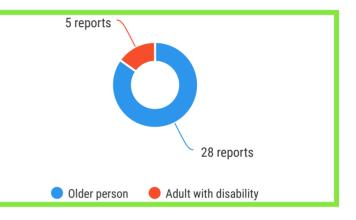




The Ageing & Disability Commission (ADC) received 33 reports related to allegations or concerns of abuse, neglect or exploitation of an older person or adult with disability from Randwick in 2020*

84%

of reports received in this LGA related to an older person.*



Of reports relating to adults with disability*

80% were female

Of reports relating to

older people* **85**%

were female



followed by the adult themselves

were made by a paid worker^,

28% of reports about older people came from a paid worker[^]

of reports about adults with disability

21% from the adult experiencing abuse

themselves

14% of reports came from the adult

child of the older person



80%

reports involved an adult who spoke a language other than English at home, with Arabic the only reported language



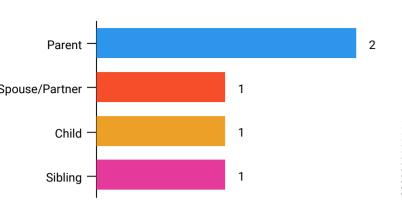
^{*} Information taken from the Ageing & Disability Commission data collected between 1 January - 31 December 2020 where the location of the adult identified in the report was known.



[^]A paid worker is defined as a formal paid support, for example an NDIS support worker or CHSP support worker.

 $[\]sim$ Adults who identify as Aboriginal or Torres Straight Islander and who are 50 years of age and over.

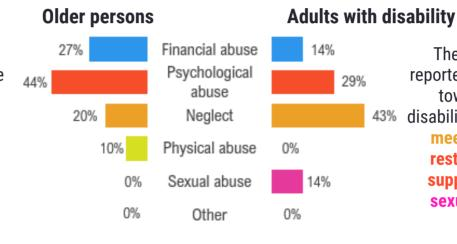
Reports about adults with disability most commonly involved the parent* as the subject of allegation.



of reports about older people 67% of reports about older people involved family members, mainly adult children, followed by paid support staff as the subject of allegation*.



The most commonly reported types of abuse towards older people were psychological abuse, failure to meet medical needs and financial exploitation.



The most commonly reported types of abuse towards adults with disability were failure to meet support needs, restricting access to support services and sexual exploitation.

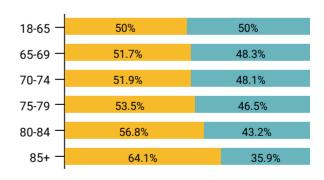
What else do we know about the Randwick community?

13% of the population are over the age of 65₁



There are more women than men over the age of 851

Female



63% of all households are

family households 26% are single person households and 10% are group households,



35% of households speak a language other than English₂



The most common language spoken at home is Mandarin

