Sydney

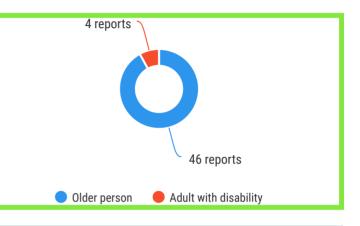
Burwood, Canada Bay, Strathfield & Woollahra



The Ageing & Disability Commission (ADC) received 50 reports related to allegations or concerns of abuse, neglect or exploitation of an older person or adult with disability in **Sydney** (excluding Canterbury-Bankstown and the Inner West) in 2020*.

92%

of reports received in this region related to an older person.*



Of reports related to adults with disability*

were female

50%

Of reports related to older people*

were female

75%

of reports about adults with disability were made by a paid worker^



of reports about older people came from a 23%

paid worker[^]

of reports came from the adult 23%

child of the older person

10% of reports came from a friend



reports came from adults who identified as Aboriginal or Torres Strait Islander~



report involved an adult who spoke a language other than English at home, with **Arabic** the most commonly reported language



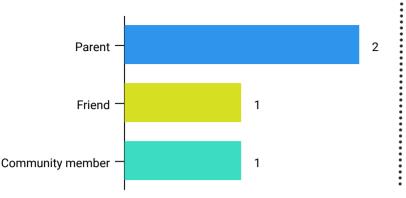
^{*} Information taken from the Ageing & Disability Commission data collected between 1 January - 31 December 2020 where the location of the adult identified in the report was known.



[^]A paid worker is defined as a formal paid support, for example an NDIS support worker or CHSP support worker.

 $[\]sim$ Adults who identify as Aboriginal or Torres Straight Islander and who are 50 years of age and over.

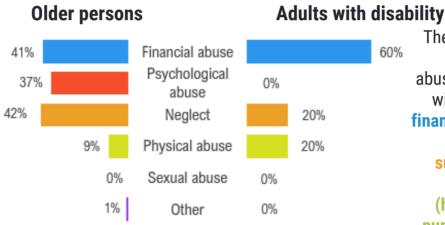
Reports about adults with disability most **commonly involved the parent*** as the subject of allegation.



of reports about older people involved family members, mainly adult children*, as the subject of allegation.



The most commonly reported types of abuse towards older people were preventing access to family and friends, failure to meet support needs and financial exploitation`



The most commonly reported types of abuse towards adults with disability were financial exploitation, failure to meet support needs and physical abuse (hitting, kicking or punching the adult)

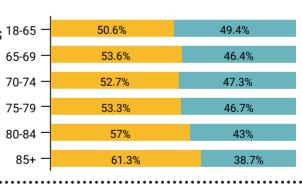
What else do we know about the Sydney region?

13% of the population are over the age of 65₁



The age splits across men and women are relatively even, with more women than men aged 85+

Female Male



67% of all households are

family households 27% are single person households and 5% are group households²

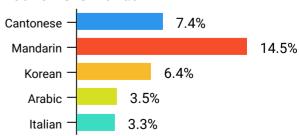


65.4% of households speak a

of households speak a language other than English₂



The most common language spoken at home is **Mandarin**₂



[`]The ADC classifies abuse into 5 broad categories, with a list of signs to indicate the type of alleged abuse reported.

1 2016 Population data by LGA



